

ARCHITECTURAL STYLING

D U R A D O

DIRECT/INDIRECT

SUSPENDED

Job Name

Catalog Number

Notes Type



application

- Attractive and versatile T5 or T8 direct/indirect luminaire offers a broad range of lamp configurations, and may accommodate up to (4) T5 HO or 4 T8 lamps to provide maximum uplite with diffused downlight for a balanced appearance
- Suspended mount as individual units or continuous rows

finish

- Prior to painting, all metal parts are treated with a multi-stage phosphate bonding process to ensure adhesion and inhibit rusting
- All exterior parts are finished with white powder coat for durability and a clean finished appearance

construction

- The DR series is a premium grade fluorescent luminaire specifically designed for long-term, dependable service
- Features durable cold rolled steel body, semi- perforated diffuser, quality paint finish and superior electrical components
- Electrical compartment constructed from code gauge steel for premium strength and rigidity
- Utilizing interlocking ends, continuous runs of any length may be constructed
- 50" Adjustable aircraft cable kit included
- Individual units are available up to 8' in length
- All fixtures are U.L. listed and IBEW union made

electrical

- All electrical components are U.L. listed
- Electronic Class P ballasts standard
- Numerous options are available, including Emergency battery pack and dimming, see ordering information on back

baffle

- Lateral light distribution through side perforations for soft downlight
- Full indirect is available, consult factory

end caps

Choice of flat or scoop style end caps

2411 45th St, Astoria, NY 11103 Phone: (718) 956-3095 Fax: (718) 956-2067 mike@gelblighting.com www.gelblighting.com



ordering guide

NOTE: SOME ORDERING OPTIONS APPEAR ON PRODUCT LINE. FOR OTHER OPTIONS, SEE LIST AT RIGHT.

ARCHITECTURAL

PENDANT MOUNT INDIRECT/DIRECT

options

OPTIONS: INSERT APPROPRIATE CODE FOR CUSTOMIZED ORDERING

BALLAST

E8 Electronic T8

PS8 Program start T8
CE8 CEE listed high performance T8

(instant start)

CEE listed high performance T8

(program start)

НЯ High lumen output T8

E5 Electronic T5

Electronic T5 high output Electronic dimming H5

(Consult Factory)

NOTE: In order to achieve rated lamp fixtures controlled by motion sensors should be ordered with programmed start ballasts when available and minimum time delay should be set to 15 minutes - Consult Factory

VOLTAGE

120V

Universal 120 - 277V U

GENERAL OPTIONS

EM Emergency pack, 1 lamp

90 min. up to 500 lu.

2C 2 Circuit

SB Solid body (uplite only) XEFL Flat end cap (standard)

XESC Scoop end cap

Consult Factory for additional options not shown or listed

accessories

Optional stem mount bracket - consult factory


LAMP OPTIONS

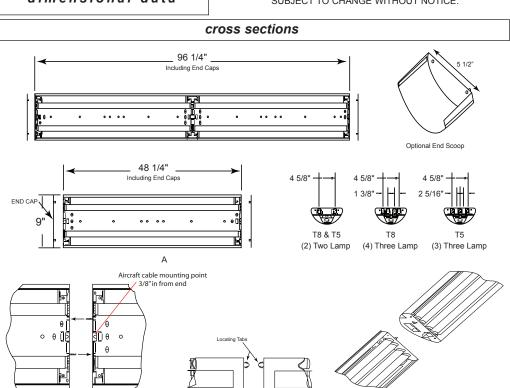
T8 741K 12 15 T8 735K

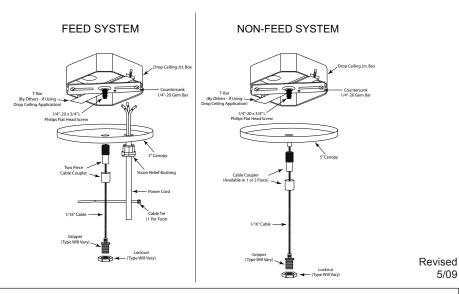
T8 730K 10 13 T5/T8 841K

T5/T8 835K 16 11 T5/T8 830K

Note: Consult factory for optional hanging hardware including Tee Bar adapters







2411 45th St, Astoria, NY 11103 Phone: (718) 956-3095 Fax: (718) 956-2067 mike@gelblighting.com www.gelblighting.com

